

∧PTORUM

OUR MISSION IS TO FACILITATE LIFE SCIENCE INNOVATIONS TO SERVE UNMET MEDICAL NEEDS

Corporate Presentation

NASDAQ Global Market: APM

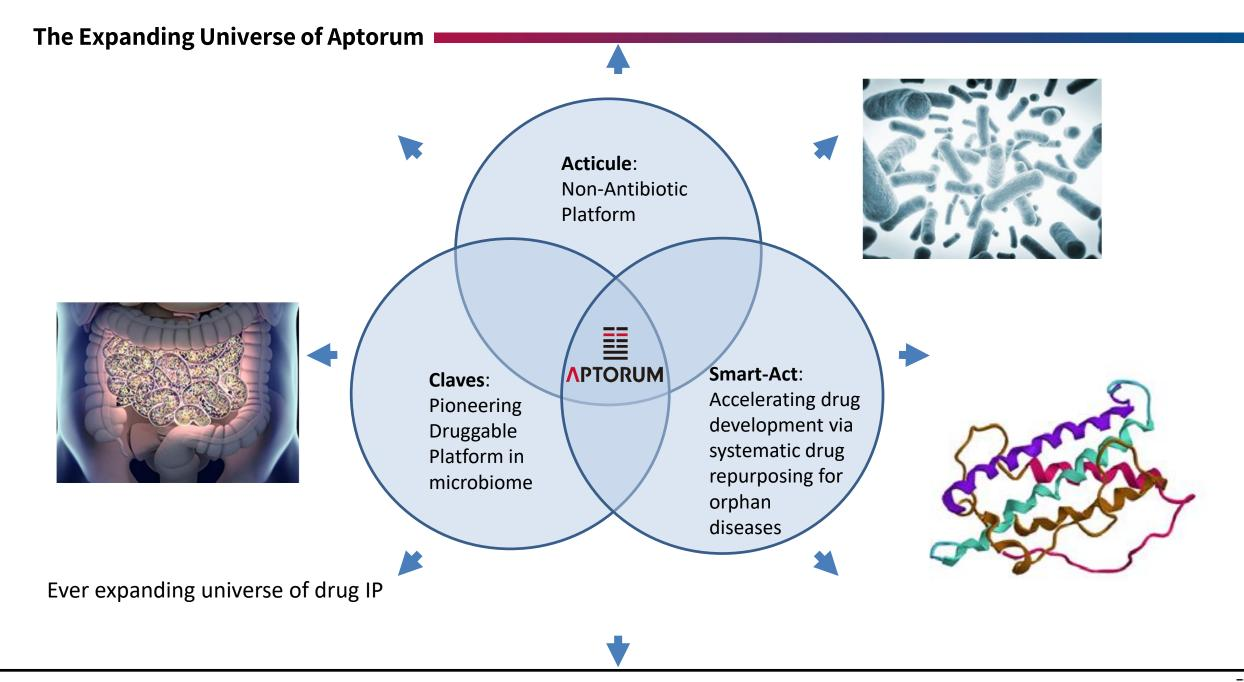
CISCO +1.52 -1.49% -0.54 19 +1.37% +0.64 +2.06% +31.33 +2.06% +31.33 +1.81% \$35.67 PRICE \$36.21 -0.19% +0.78% +0.50-0.08PRICE \$47.72 \$85.62 \$47.72 PRICE \$85.62 PRICE \$1,552.24 / \$1,552.24 \$1,552.24 PRICE \$44.11 PRICE \$1,552.24 / \$44.11 PRICE \$64.97 \$64.97

NPTORUM

Nasdaq APM

NasdaqListed

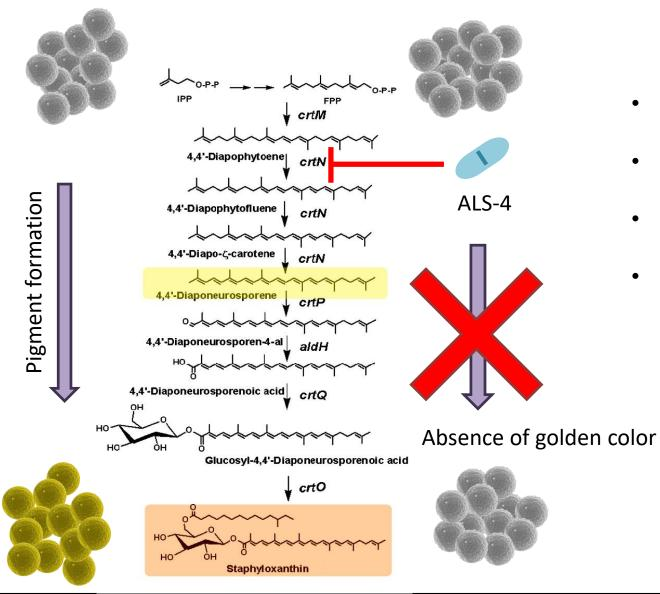
On 18th December 2018, Aptorum Group Limited listed on the NASDAQ (ticker symbol: APM). IPO stock price is USD 15.80. Latest stock price is over USD 28.00 with current market capital of over USD 800 M.



3

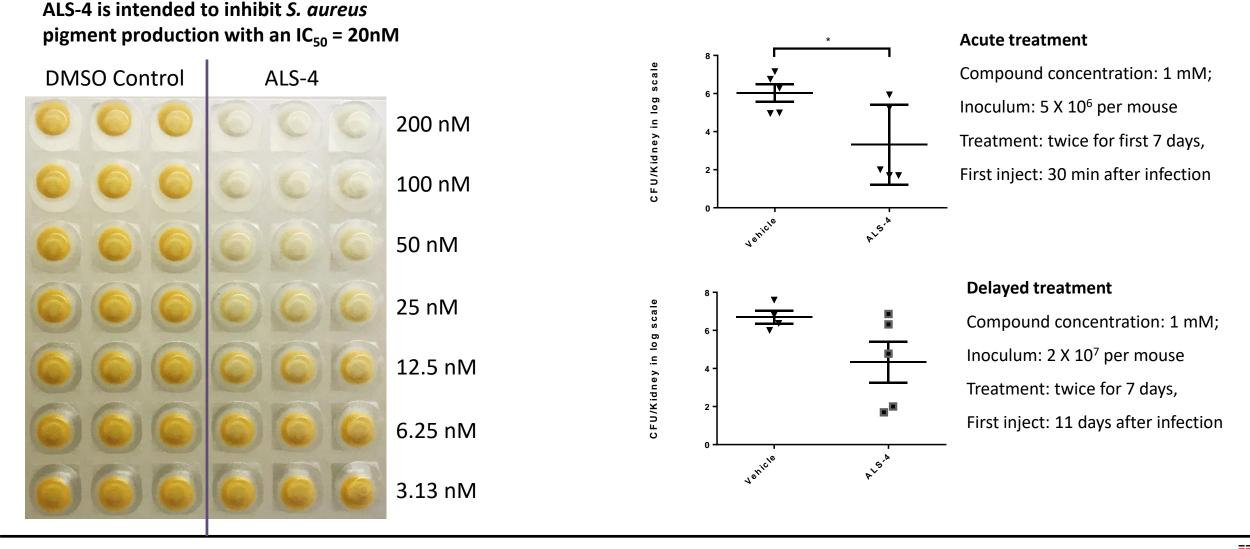
THE MECHANISMS OF ALS-4

ANTI-GOLDEN PIGMENT AGENT



- Staphyloxanthin is the golden yellow pigment of *S. aureus*
- The pigment protects the bacteria against oxidative stress produced by our immune cells.
- ALS-4 is intended to suppress one of the key enzymes in the pigment production process
- *S. aureus* without pigments are more susceptible to host immune clearance

mBio [8[5]: e01224, 2017]]



ALS-4 is observed to reduce bacterial load in mice

5

Diseases Associated with Microbiota

Digestive diseases

- C. difficile infection
- Colorectal cancer
- Inflammatory bowel disease
- Irritable bowel syndrome

Systemic diseases

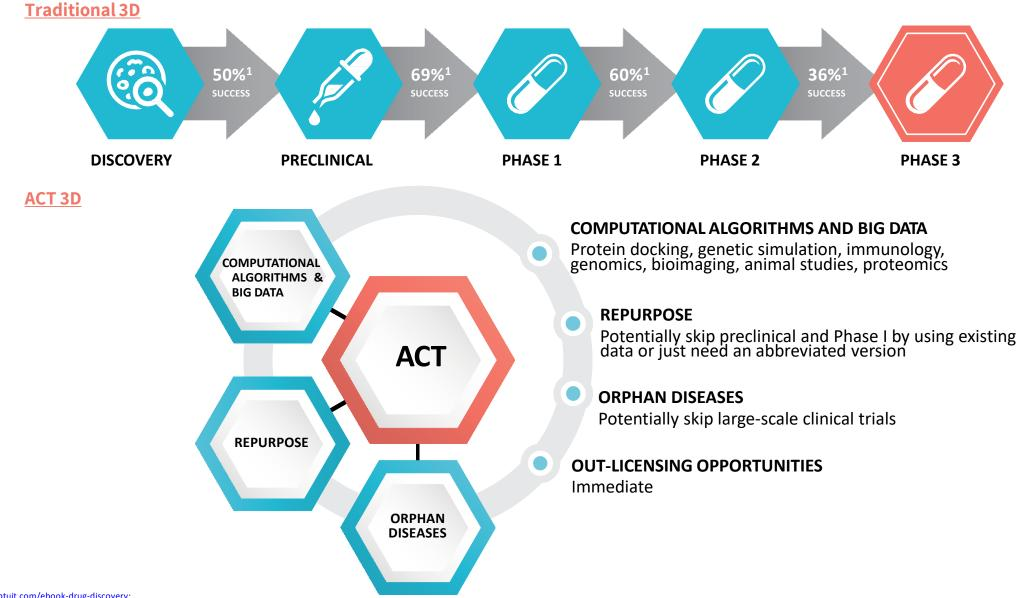
- Obesity
- Diabetes
- Fatty liver
- Cardiovascular diseases
- Renal failure
- Depression
- Parkinsonism
- Autistic spectrum disorder

Our Strategy

- 1. Novel therapeutics to reduce amount of harmful gut microbiota chemicals that cause diseases
- 2. Act in gut with high affinity and specificity
- 3. Non-absorbable and free from systemic toxicity
- 4. Hundreds of metabolites for various clinical indications
- 5. Sustainable pipeline of unlimited therapeutic potentials

Smart-Act: Accelerating the Commercialization of Therapeutics

ACT-Accelerating the Commercialisation of Therapeutics



¹https://<u>www.aptuit.com/ebook-drug-discovery</u>;

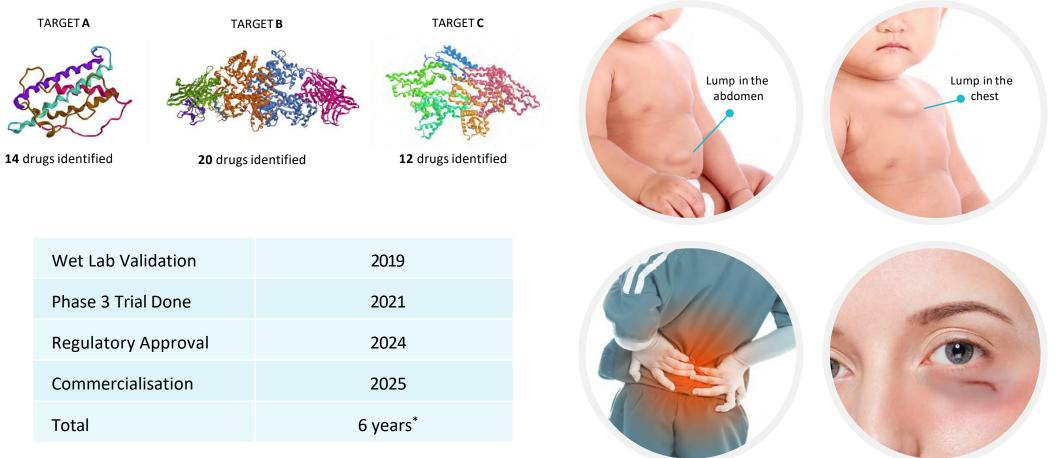
TRADITIONAL 3D & ACT 3D

	Traditional 3D - Problems	Act 3D - Solutions	
Time (years)	10-17 years ¹ Drug Discovery: 3-10 years ² Preclinical Development: 1 year Phase I: Several months ³ Phase II to market: 5.4 years ⁴	5-6.5 years Drug Discovery: 1-1.5 year Preclinical Development: may not needed Phase I: May not needed Phase II to market: 3.9 years ⁴	REDUCE REDUCE
Cost	US\$2.6 billion⁵	US\$ 33 million ⁶	reduce over 90%
Probability	↓ Low hit rate from discovery to commercialisation	 Expect 5 - 10 candidates to potentially enter clinical trials every year Higher probability of success 30% approval rate for repurposed drugs⁷ 	DEVELOPMENT COST

 http://www.totalbiopharma.com/2012/07/04/4-key-benefits-drug-repositioning/
 <u>2 Estimated based on the overall development time of 10-17 years</u>
 <u>3 https://www.fda.gov/forpatients/approvals/drugs/ucm405622.htm</u>
 <u>4 Source: Drug Discov Today. 2012;17(13-14):660-4.</u>
 <u>5 https://www.the-scientist.com/features/repurposing-existing-drugs-for-new-indications-32285</u>
 6 Source: Key cost drivers of pharmaceutical clinical trials in the United States (PDF), pg 5 (121), Oncology https://www.ncbi.nlm.nih.gov/pubmed/26908540
 7 https://www.dcatvci.org/11-value-chain-insights/114-drug-repurposing-and-repositioning-making-new-out-of-old#

LIFE EXAMPLES: Neuroblastoma

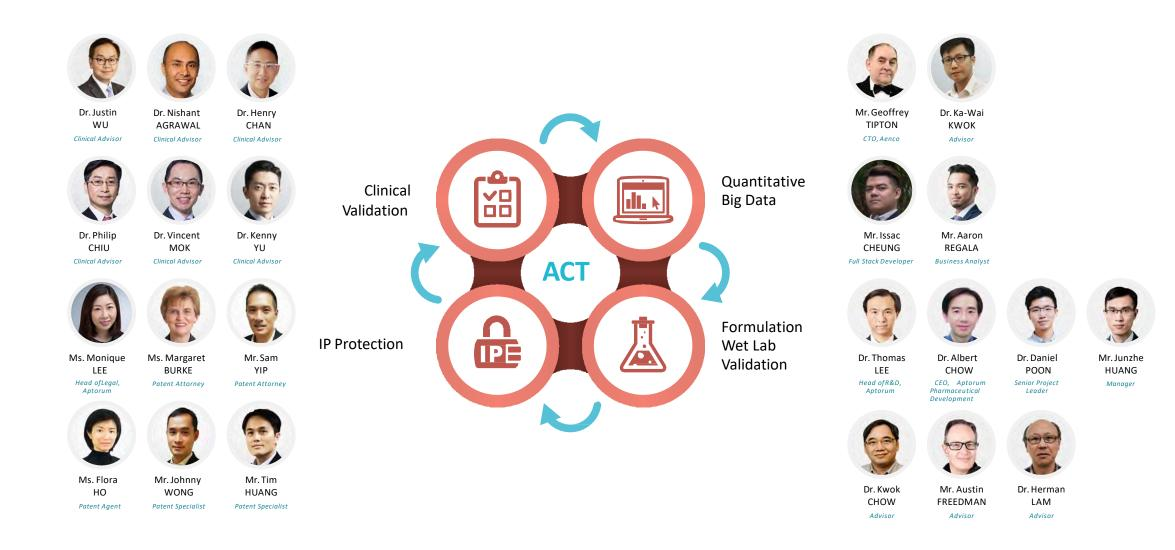
11



* Timeline is for illustrative purposes only. Actual timing and results may vary.

This slide merely shows an example of indications which the Smart-ACT may provide drug repurposing solutions. It is not a representation that we are actually developing a drug for this diseases and/or under the development timeline mentioned.

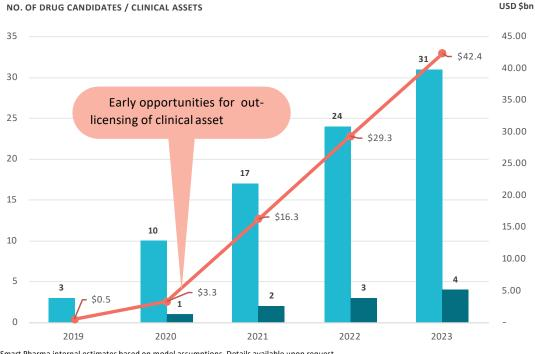
ACT- Accelerating the Commercialisation of Therapeutics



ACT- Accelerating the Commercialisation of Therapeutics

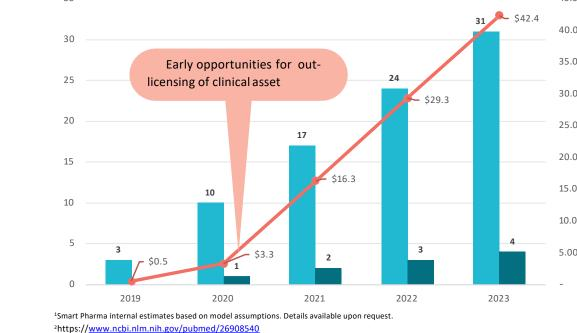
ACT THERAPEUTIC PORTFOLIO VALUATION VERSUS PROJECTED CLINICAL ASSETS: Commercialisation + Out-Licensing Monetization Strategies

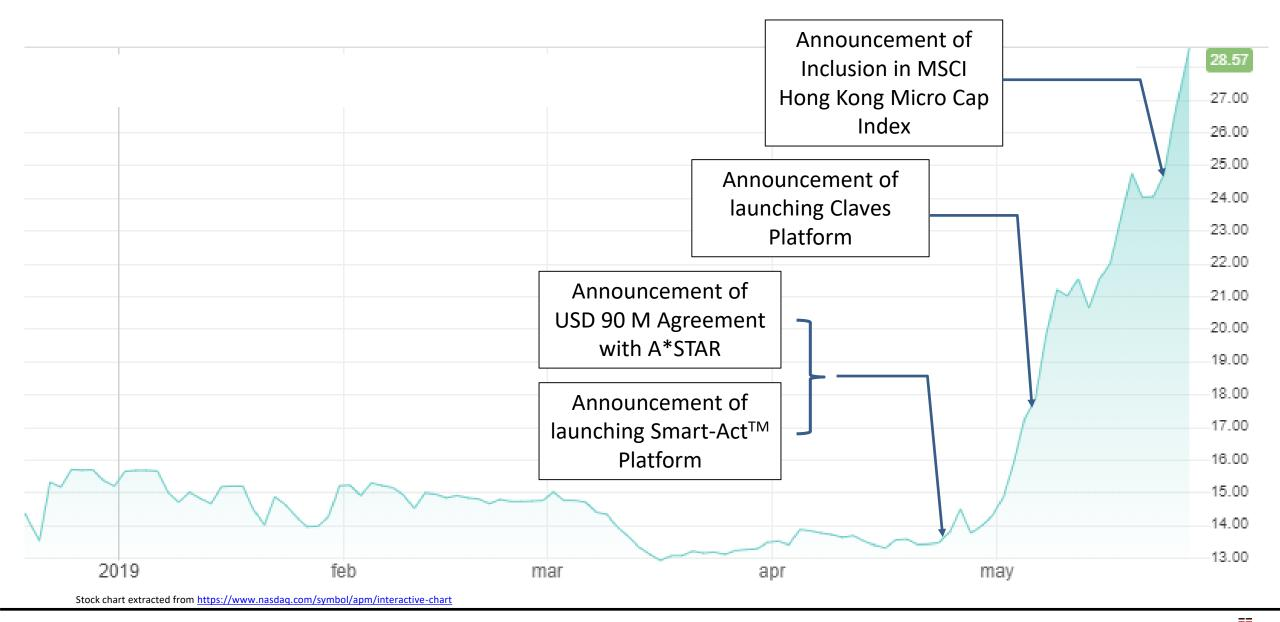
- Est. # Cumulative New Candidates Emerging From Validation; lhs Est. #
- Cumulative Clinical Assets in Pipeline; lhs
- ---- Projected Mid-range Valuation (US\$bn); rhs



Potential of ACT			
Orphan Diseases	7000		
Pipeline	 5 – 10¹ candidates potentially enter clinical trials each year Expect 1st clinical asset¹ in 2020 and cumulatively 4 clinical assets¹ by 2023 		
Potential Asset Pipeline Valuation	 Projected mid-range value at US\$42 billion¹ by 2023 		
Clinical Development Costs (Wet-lab, Phase 2, Phase 3)	 US\$ 33 million² per cancer drug US\$ 120 million accumulated development costs by 2023 		
Return on Invested Capital	 Per drug candidate: 4x to 5x¹ (over 4 years) Perpetual pipeline: Systematic pipeline of clinical assets targeting orphan diseases and unmet medical needs! 		

Value projections are illustrative only. All estimates and forward-looking projections are based on modeled assumptions, which we believe to be reasonable, and evidence based where applicable. However, such assumptions are subject to change based on newly emerging data and/ or evidence, which could lead to changes in some or all projections presented in this presentation. We disclaim any responsibility to update these projections in the event of such changes at any time in the future.





DISCLAIMER

Certain information included in this presentation and other statements or materials published by Aptorum Group Limited (the "Company") are not historical facts but are forward-looking statements.

These forward-looking statements refer in particular to the Company's management's business strategies, its expansion and growth of operations, future events, trends or objectives and expectations, which are naturally subject to risks and contingencies that may lead to actual results materially differing from those explicitly or implicitly included in these statements. Forward-looking statements speak only as of the date of this presentation and, subject to any legal requirement, the Company does not undertake to update or revise the forward-looking statements that may be presented in this document to reflect new information, future events or for any other reason and any opinion expressed in this presentation is subject to change without notice. Such forward looking statements are for illustrative purposes only. Forward-looking information and statements are not guarantees of future performances and are subject to various risks and uncertainties, many of which are difficult to predict and generally beyond the control of the Company. These risks and uncertainties include among other things, the uncertainties inherent in research and development of new products, including future clinical trial results and analysis of clinical data (including post-marketing data), decisions by regulatory authorities, such as the Food and Drug Administration or the European Medicines Agency, regarding whether and when to approve any drug, device or biological application that may be filed for any such product candidates as well as their decisions regarding labelling and other matters that could affect the availability or commercial potential of such product candidates.

A detailed description of risks and uncertainties related to the Company's activities is included under the "Risk factors" section of the Company's Form 20-F and other filings that Aptorum Group may make with the SEC in the future. This presentation contains statistics, data and other information relating to markets, market sizes, market shares, market growth, market positions and other industry data pertaining to the Company's business and markets. Such information is based on the Company's analysis of multiple internal and third party sources, including information extracted from market research, governmental and other publicly available information, independent industry publications and information and reports. The Company, its affiliates, shareholders, directors, officers, advisors, employees and representatives have not independently verified the accuracy of any such market data and industry forecasts. Such data and forecasts are included in this presentation for information purposes only.

This presentation does not contain or constitute an offer of securities for sale or an invitation or inducement to invest in securities in the United States or any other jurisdiction. This presentation includes only summary information and does not purport to be comprehensive. No reliance should be placed on the accuracy or completeness of the information or opinions contained in this presentation.

∧PTORUM

APTORUM GROUP LIMITED

investor.relations@aptorumgroup.com

T +852 2117 6611

F +852 2850 7286